
PENNY-ID INDOOR SURFACE







2100 LED

The multifaceted Penny collection is comprised of both indoor (Penny-ID) and outdoor (Penny-OD) rated models. Full breakdown below.

Penny-ID Surface - Model #: 2100 | Penny-ID Pendant - Model #: 2700. Penny-OD Surface - Model #: 7200 | Penny-OD Pendant - Model #: 7400. Penny-OD Cantilever - Model #: 7205.

While minimal in terms of aesthetic, it is everything but minimal from an application standpoint. Penny is functional enough for corridor illumination, fun enough for cluster mounting in lobbies and common areas, and durable enough for outdoor environments. Penny can also be wiped down for use in healthcare settings.

FINISHES



























PENNY-ID INDOOR SURFACE

STANDARD SPECIFICATIONS - INDOOR SURFACE MOUNT (2100)

High quality cast aluminum. No visible hardware when mounted. Closed cell foam gasket at rear of fixture to assist with mounting on moderately uneven surfaces.

UV stabilized frosted acrylic diffuser. Injection molded. Smooth uniform illumination.

LED PERFORMANCE - 3500K STANDARD

120-277V - 3500K, 82 CRI - L80 rating - 60,000 hrs - L70 rating (projected) - 100,000 hrs Amperage rated @ 110V input

Operating ambient temperature: -20°C / -4°F - 40°C / 104°F

Delivered 3500K lumens noted. Consult Brownlee.com for performance of all CCTs.

14 Size: L16 - 16W nominal, .13 A input - 1490 lm. Dimmable (0-10V).

14 Size: L32 - 32W nominal, .26 A input - 2690 lm. Dimmable (0-10V).

14 Size: L52 - 52W nominal, .44 A input - 3945 lm. Dimmable (0-10V).

INDIRECT COMPONENT (OPTIONAL)

Dedicated indirect (up light) component available as an optional offering. Wired to same circuit as direct (down light) output and not independently controllable. Contact factory if independent control is required.

Refer to Options section of spec sheet to order. UP1 - 16W nominal, .15 A input - 1600 lm. (0-10V). UP2 - 22W nominal, .20 A input - 2220 lm. (0-10V).

MOUNTING

Fixture mounts directly to jbox (by others). Universal crossbar and hardware provided.

FINISH

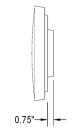
Parts are prepared using a three step pre-treatment/sealing process, followed by a durable powder coat finish. Custom colors available, contact factory.

WARRANTY

5 year limited warranty on this LED product.
















DAMP





ORDERING INFORMATION

2100

2. **FINISH**

BL Black BU Pastel Blue (RAL 5024) ΒZ Bronze GN Pastel Green (RAL 6019)

MG Metallic Gold NT Nickel Tone RD Red (RAL 3020)

TB **Textured Black** TG **Textured Grey** TW **Textured White** WH

White YL Yellow (RAL 1018)

Note: TB, TG, TW are ultra fine textured matte finishes. Contact your local representative for color swatches.

Note: Antimicrobial finishes available in a select number of finishes. Refer to the Options section of this sheet for details ("AMF").

3. WATTAGE

14 SIZE L16 16W L Series LED

L32 32W L Series LED L52 52W L Series LED

COLOR TEMPERATURE | 4.

35K 3500K standard color temperature

30K 3000K color temperature 40K 4000K color temperature

Note: Contact factory for 2700K color temperature. May require MOQ.

5. AVAILABLE OPTIONS

90 CRI (30K & 35K only) $^{\text{MAY ADD TO LEAD TIME}}$ 90R⁰

> *Only applies to L Series direct output. Optional indirect component unavailable in

90 CRI.*

AMF Antimicrobial Finish (BL, NT, WH only)

(See AMF note)

BAC¹ Buy American Compliant

DTR⁴ Triac (Line Voltage) Dimming (120V)

FCL⁷ French Canadian Label

UP1 Up Light (Indirect) Component - 16W / 1600 lm UP2 Up Light (Indirect) Component - 22W / 2220 lm

AMF Note: Antimicrobial powder coat is applied to the exposed metal fixture parts and can inhibit the growth of mildew and spoilage causing microbes on the finish. Diffuser is not antimicrobial.

Universal Footnotes (only applies if option is listed on spec sheet): (0) 90R - 90 CRI output-loss multiplier: 0.85 (estimate). Cannot be combined with ES. 1) BAC - cannot be combined with FCL. (2) BBI/BBS/BBC - cannot be combined with ECW or EXT. (3) BLD - includes integral microwave motion sensor (do not combine with OCC option). Cannot be combined with DTR. (4) DTR - cannot be combined with BLD. (5) ECW - cannot be combined with BBJ, BBC, or DTR. (6) ES - cannot be combined with 90R or T24. (7) FCL - cannot be combined with BAC. (8) OCC - integral microwave motion sensor (ON/OFF). (9) T24 - includes JA8 labeling and 90 CRI LEDs (do not combine with 90R option). Cannot be combined with ES. (10) PCH/PC4 - cannot be combined with BLD or OCC. Add'l Notes: *BBI/BBC - BBI minimum operating temp: 10C/50F unless otherwise stated. BBC minimum operating temp: 20C/-4F. **BLD - integral microwave motion sensor with step-dim control. 1: Motion is detected, illuminate to 100%. 2: Motion no longer detected, dim to set level. 3: Remain in continuous dimmed state or turn off after set period. Configurable via onboard dip switches. Specifications and dimensions subject to change without notice.

